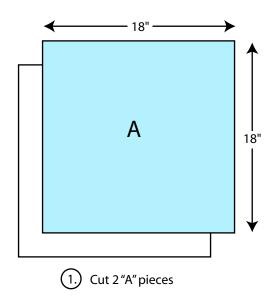
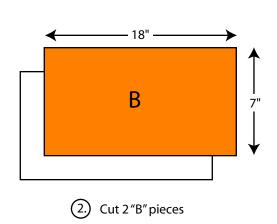
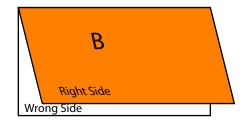
WALKER POCKETS

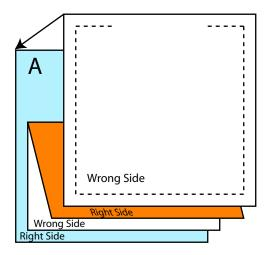




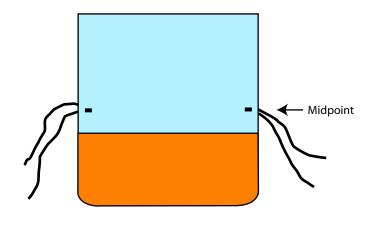




3.) Sew "B" pieces, fold right sides out.



4. Layer pieces as indicated, lining up the corners. Sew around edge, leaving a 4 - 5" opening to turn.



Turn pocket right side out.
Close opening.
Add folded 24" twill tape on each side.