# **Empire Newsletter**









January 2012



# 🛮 President's Message

he holidays we long prepared for are over. I was so pleased see the bears, stockings and other adorable toys ready to be distributed to the various shelters. The membership of Empire Quilters really out-did themselves this year. We have a long and proud history of holiday gift making. Our terrific charity co-chairs Jennifer Bigelow and Marilyn Korn took over in lightning speed when Denise Walsh Horowitz needed to step back a bit. Kudos to all three of them, as well as my sincere thanks to those who just pitched in and worked whenever they were asked.

As we begin the New Year there are some interesting workshops coming up and the February meeting "Members Teaching Members" has eight classes planned. There will be sign up sheets as well as instructions on what to bring as well as how many members each group can accommodate. Janet Randolph is the person to go to for questions and answers.

After a long search I am pleased to announce that we have hired Gloria Hansen of the web management team of GloDer Works to develop our new website. Many long hours were spent in this process. It is very exciting to be involved in the start up phase. Many people were involved and soon Kitty Squire will take over the running of the day-to-day operations. Kitty will need lots

of help and "eyes" in the community. We need people in all aspects of this endeavor.

I have been asked repeatedly about a show for 2013. Time has a way of slipping by - SO if YOU want to have show in 2013 you better get moving. Mindy Wexler Marks has found several places that need to be evaluated, and will bring the information back to the board. The information should be complete and realistic to our needs. Lisa Kehrle and Jennifer Bigelow are putting together the information from the show survey sent in the December newsletter and available at the December meeting, to get a sense of what sort of show we might have in 2013. Larry Gifford and I will try to be available for some of the preliminary meetings. There is much work to be done. I look forward to helping in the early days if you need some guidance.

This spring we will need two officers for the Executive Board. Beth Pile will conclude a two year term as 2nd Vice President. Lisa Kehrle will finish up the term of Denise Walsh Horowitz who had to leave mid –term for personal reasons.

The next two year election will be in 2013. That will be for President, 1st Vice President and Treasurer. Other major chairs will also be up.

Paula Kenney – President



#### **NEXT MEETING**

Saturday January 14, 2012

#### **LOCATION**

Church of the Holy Apostles 296 Ninth Avenue, (@28th St.), NY Open 9:00 am-4:00pm

#### **Focus Groups**

10:30 am - 11:30 am 10-Min. Table Runner 12:00 pm—1:00 pm Charity Coach and Chat 12:00 pm - 1:00 pm Elm Creek Quilters

> Board Meeting 11:00 am-12:00 pm

General Meeting 1:00 pm-4:00 pm

Program
Quilts from Gee's Bend
Speaker
Maggi Gordon

**Vendor** Fiber Notion

Quilter of the Month Joan Goodsell

Block of The Month Classic String Quilt

Scrap Table: Open Show & Tell: Open Library: Open

Guest Fee: \$10



FROM YOUR NEWSLETTER EDITOR



# Maggi Gordon and Her Gee's Bend Quilt Collection.



aggi Gordon was born and brought up in Mississippi, at a time and in a place where sewing was an everyday activity. She learned embroidery at the age of 8 in an afterschool class taught by a friend's mother, and by

the age of 12, she had learned simple dressmaking techniques from her mother and from the Singer sponsored classes she attended during her summer vacations. She carried those skills, and her sewing machine, to New York when she left college, but left both behind when she moved to London in 1972.

She was brought back to sewing, when she was making curtains for the first home her and her husband purchased. It was during this time that she began a long run in an adult embroidery class, which focused on the history of the craft as well as teaching technical skills. Patchwork and quilt making followed in the natural progression as she decided that she needed a more challenging pastime. After several years of editing craft books, she found herself in another natural progression, writing about quilts and their history. The merging of the two overwhelming interests in her professional life has led her on this fascinating journey.



Women from Gee's Bend work on a quilt during the 2005 ONB Magic City Art Connection in Birmingham, Alabama's Linn Park, April 23, 2005 taken by Andre Natta. Creative Commons Attribution 2.0 Generic License.



Mega Star. Maker Ida Jackson, *Gee's Bend, AL. c. 2000* 



Cabin in the cotton Housetop quilt.

Maker Annie B. Pettway (1930-2003), Gee's Bend Alabama.





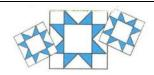
# Treasurer's Report



January 2012

Guild	Month		ΥT	YTD Total	
Beginning Balance	\$	74,003.62	\$	57,090.66	
Income	\$	4,844.20	\$	33,893.25	
Expenses	\$	5,655.20	\$	17,618.46	
Ending Balance	\$	73,192.62	\$	73,365.45	
Show Income			\$	25.00	
Show Expenses			\$	197.83	
Grand Total	\$	73,192.62	\$	73,192.62	

detailed version of the report is available by contacting Anna Krassy, <a href="mailto:quilterme@gmail.com">quilterme@gmail.com</a>( or at 212) 243 3253 to have a copy mailed to you.



### **STOVER QUALITY QUILTING**

All over Patterns, In the Ditch, Marked and Stamped Patterns, plus Combinations

All hand guided

**Backings and Battings also available** 

For free brochure, price list and information, please call 1-800-521-4171 or 573-377-2303

Or write to: Stover Quality Quilting 606 North Ash, Stover, MO 65078

e-mail: stoverqualityquilting@yahoo.com
website: www.stoverquilting.com
CELEBRATING over 60 years of
Custom Machine Quilting



For All Your Quilting & Sewing Needs

Bernina and HandiQuilter Machines & Accessory Sales

Call/email for demos

Visit our HandiQuilter & Bernina web pages

cityquilter.com/handiquilter.html cityquilter.com/bernina.html

#### **Bernina Club Launches**

Support for all Bernina machine owners

Informative monthly sessions led by City Quilter Teachers and Staffers, Andrea Deal & Christine Janove

Free if you bought from us; otherwise, \$10 per Month, or \$25 for 4 month series Preregistration required

These topics on Thursdays from 3 to 4 pm:

January 12, Twin Needle
February 9, Needle Felting Attachment
March 8, Teflon Foot
April 12, Pintuck Foot



## Happy New Year From Charity Coach and Chat!!!

or the 2011 holiday season the Empire Quilters out did themselves. The generosity of our members is matched only by the gratitude of the organizations and families who received the gifts. Truly there are too many people who made donations to name - over 100 of our members made donations of handmade stockings, stuffed animals, toys, clothing, jewelry, toiletries and even over-thecounter reading glasses. We had 2 Charity "workshops" this season. The first was in November at City Quilter to make toys and stockings. We are so grateful for the support of Cathy and Dale at City Quilter for all our charity work. Our second workshop was the day after our December meeting to stuff the stockings. At each workshop we had about 18 people. Many hands make light work - and some of you know I had doubts if I could fit all the stuff in my car. Gladly, Susan Louis and Judy Isaacs volunteered to take some of the gifts and deliver them. I'm so grateful to my Charity partners Marilyn Korn and Tina Barth for their help, and we are all so grateful for the support of the members.

We had a wonderful abundance – over 300 stockings or drawstring bags, and even more handmade stuffed animals of delightful variety. And each stocking was able to hold many items given all the extras we had. We were able to donate to two different organizations. Camp AmeriKids was created in 1995 with the mission of enhancing the lives of children affected by or infected with HIV/AIDS through a traditional camp experience at no cost to the families. They hold a holiday party for those children and their siblings, and we donated 100 stockings there. They

were so delighted when I dropped of the gifts. I'll be speaking with them about quilt donations for their camp – so we may want some slightly larger quilts in March.

Our largest donation went to Metro Family Residence in Woodside, Queens. We have worked with them for several years. That residence has over 75 homeless families, and the social worker supports another residence as well. What was donated to Metro was shared with the other shelter as well. Over 200 gifts were delivered in stockings, and more items were presented loose. Food was donated to support their party.

Charity Coach and Chat will resume in January. Janet Randolph will demonstrate a simple way to make pillow cases. It would be a special treat if we could donate some pillow cases to go with the quilts in March. If you have fabric to donate to make charity quilts, you can start brining it in January. If you need fabric to make quilts, or patterns, please stop by the charity tables. Now that the holidays are winding down, I hope you'll consider making a small quilt for March. Try your hand at simple machine quilting and finish it if you can. We hope to schedule a charity workshop on another Saturday night in February to make tops and to demonstrate easy machine quilting or finishing. That will be in the next newsletter.

Thanks again to all. Jennifer Bigelow (with Marilyn Korn and Tina Barth)

# Joan Goodsell, Empire's Quilter of the Month

Joan Goodsell learned to sew at an early age, mostly by watching her mom make clothes for the family. Joan started hand and then machine stitching clothes for her dolls and graduated to clothes. She liked sewing so much that her parents gave her a sewing machine as a college graduation gift. That faithful Singer and her fabric stash followed Joan from Connecticut, to Puerto Rico and back to New York. Along the way Joan added knitting, crocheting, and counted cross stitch to her list of crafts, along with the ever-growing stash associated with each craft.

However, Joan always wanted to learn to quilt. So, about 12 years ago, she took the plunge and signed up for the beginners quilt class with Judy Doenias. In the eight weeks it took to finish the class, Joan was hooked. She has continued to take classes and learn new techniques. Furthermore, Joan's fabric stash has now grown until it probably exceeds those of her other crafts. Joan likes playing with colors as she decides on a pattern and she expects to be learning and sewing for a long time to come.

## December in Review, by Kitty Squire

ur December meeting this year was filled with fun, food, and charity. Those who attended had a wonderful time. The holiday quilt auction netted \$1815 and the bake sale over \$200. We had 23 items to auction off from 22 different members and included holidays from Valentine's Day to Sukkott. I would like to thank all those who contributed quilts as well as baked goods.

I am pleased to announce that after many meetings and conference calls, we have chosen GloDerWorks to update our website. They are in the midst of doing the design work and we are hoping it will be up and running by some time in February. Once it is up, we will need every member's help to keep it up and accurate. I will be the point person for collecting and updating the web and will be calling on all of you for your help with news and quilting events.









#### www.MileSquareFabricStudio.com

Fine fabrics for quilts & wearable art..
on-line for your 24 hr. convenience

What's new...

Authentic Aboriginal designs Animal prints from Windham New Stonehenge designs

10% discount for Empire Guild Members code:Empire10


e-mail: info@MileSquareFabricStudio.com 201-325-0011 600 Palisade Ave. studio 21 Union City, NJ. 07087





Page 6 Empire Newsletter

## Around Town...



# CROSSING LINES: The Many Faces of Fiber

December 6, 2011 through February 19, 2012
Textile Study Group NY's
35th Anniversary Exhibition
58 works created by 54 of TSGNY's artist members. As selected by Juror Rebecca A.T. Stevens

World Financial Center Courtyard Gallery
Three World Financial Center
200 Vesey St., NYC
(Entrances on Vesey and West Sts.)
Subway: 1, 2, 3 to Chambers or E to
World Trade Ctr

Hours: Tues.— Sun. 11 am-4 pm (closed on Mon.)

# Timeless Treasures Seeks First International Stitch Star!

Timeless Treasures is taking applications for their first international challenge, featuring two categories, Quilting and Lifestyle/Sewing Projects.

Timeless Treasures wants to see YOUR star power! Join talented artists worldwide and enter your original Quilt or Lifestyle/Sewing Project in our first international sewing challenge. Design your project with pieces from two stunning fabric collections, <u>Plume</u> and <u>Orange Crush</u>, and "<u>Stitch Star Complement</u>" fabrics.

Timeless Treasures, based here in New York City, has been a generous donor to Empire Quilters, and it would be wonderful if some of our members take up this challenge. Applications to enter are due by February 28, 2012. Project submissions (photos and descriptions of the project) are due by June 1, and judging is complete by June 15. Winning projects must be available for promotional exhibits from July 2012 through July 2013.


For more information and entry instructions please go to the <u>Timeless Stitch Star</u> site.

# Library Notes....

The library will again be open during the January meeting, which features quilt historian Maggi McCormick Gordon talking about the colorful Gee's Bend quilts. The following books might be of interest.

- Gee's Bend: the Women and their Quilts.
- Quilt Africa
- Quilt Inspiration from Africa
- Scrap Quilts from the Depression
- The Quilt: a History and Celebration

If you would like to borrow any of these, or other books listed in the Library's collection, please email either Mary Cargill (Cargill@columbia.edu) or Lisa Belle (lmbinnyc@yahoo.com) before January 8th.







# February Members Teaching Members

ur February program will consist of 9 mini workshops led by guild members. Four are sit and sew and five are lecture/demo. Members need to register for any of these workshops. Registration will close at 30 participants, and all who register will be guaranteed any printed directions for that particular workshop. Registration begins at the January meeting at a table in the front of the church. Workshops are as follows:

- CATHEDRAL WINDOW: Pauline and Paulette Myers, Leaders. Sit and Sew. Supplies: hand sewing needle, light blue thread, straight pins, scissors.
- BASIC EMBROIDERY STITCHES: Beth Pile, Leader. Sit and Sew. Supply list available at registration.
- FAST TURN WALL QUILTS: Cathy Anderson, Leader. Sit and Sew. Supplies: hand needle, beige or white thread, straight pins, scissors.

- ACCESSORY CASE: Arline Rubin, leader. Lecture.
   Bring paper and pen for notes.
- FOLDED FLOWERS: Judith Hoffman Corwin, Leader. Sit and Sew. Supplies: quilting thread, needle, straight pins, fabric scraps, buttons for center.
- REVERSE APPLIQUE: Maggie Gordon, Leader. Lecture. Bring paper and pen for notes.
- SWEATSHIRT APPLIQUE: Janet Randolph, Leader. Lecture. Bring paper and pen for notes.
- BINDING: Aleeda Crawley, Leader. Lecture. Bring paper and pen for notes.
- HOW TO PREPARE YOUR QUILT FOR LON-GARM QUILTING: Sue Clayton, Leader. Lecture. Bring paper and pen for notes.

## **Sew Time Sewing Centers makes Quilting Fun!**

Pfaff Creative Sewing Centers

#### **#1 in CUSTOMER SUPPORT!**

#### **EXPERT REPAIRS AND FREE ESTIMATES FOR ALL BRANDS!**

EXCITING QUILTING CLASSES & BLOCK OF THE MONTH!

SEE OUR NEW FALL SCHEDULE AT SEWTIME.COM

#1 QUILTER'S CHOICE PFAFF IDT DUAL FEED (zero fabric slippage)

SEE OUR WALL TO WALL QUILT FABRIC and FAT QUARTERS!



NOTIONS, BOOKS, PATTERNS, SUPPLIES, SCISSOR AND PINKING SHEAR SHARPENING and MUCH MUCH MORE!

#### Coupon Savings just for our Empire Quilt Guild Members!

Buy two yards of	Buy two spools of	25% off any	Buy two fat	\$1.99 Any Size			
fabric and get one	thread and get	quilting supply	quarters and get	Scissor			
Free	one free	;	one Free	Sharpening			
(one per person please)	<u> </u>						

78-35 Springfield Blvd. Bayside, NY QUEENS 718-776-1900

27-97 Middle Country Rd. Lake Grove, NY Sewtime.com LONG ISLAND 631-737-3944



# Gee's Bend, A Look Back Into History, by Earamichia Brown

I thought it would be fitting to delve into the history of Gee's Bend, Alabama since we have Ms. Gordon coming to speak to us in January about her collection of quilts from this amazing region of our country. I am new to the historical nature of quilting and have recently begun a historical journey into quilts.

This fascination with the history of quilts started earlier this year when I discovered "eBay" and the surplus of "vintage" and "antique" quilts that are now available, thanks to the "pickers". (I discovered that show this year as well.) I made a bid on my first antique blocks from the 1930s, then discovered feed sack fabric. That discovery can take up three pages by itself, with all that I learned about it. Oh so where was I, yes, history and Gee's Bend.

I never heard of a Gee's Bend, nor had I ever seen any of the quilts from this region. One would think as an African-American woman quilter, I should have known about these gems. Nope. Didn't have a clue. I knew about Faith Reingold and some recent discoveries, but nothing rooted in the history of this country or of people. So, I heard about an artist retreat in Gee's Bend, then I heard about our speaker, and did what anyone named "Encyclopedia Brown" would do. I started to research it.

The history was fascinating. To think that there was this 7 square mile region that began as a plantation, remained isolated, and as such hid some of the most amazing women in the history of quilts. "Art quilts" as they are now known. As I researched this region, I was amazed to discover that Mr. Joseph Gee, a planter from Halifax, North Carolina, went their in 1816, with 18 slaves, and started the plantation. He called it Gee's Bend. In 1845, Mark Pettway later bought the 10,000 acre plantation for \$29,000 to settle a debt from his relatives Sterling and Charles Gee (Joseph's nephews). A year later, Pettway, his family, and a caravan of over 100 slaves settled there. (Of course all the slaves walked from North Carolina, except for one, their cook.) Although Pettway retained the name Gee's, all the slaves he had with him became Pettway. After slavery was abolished, many of the Pettway's remained as sharecroppers.

The white Pettway family owned the property till 1895 when they sold it to Van de Graaff, a lawyer from Tuscaloosa, who operated it as an absentee landlord. The land was eventually sold to the Resettlement Administration and they in turn rented the land to the residents. In 1947 a program was developed to allow them to purchase the land from the government. Many people left during the 1950s and 1960s. However, others stayed and continued to make the best of their situation, especially since they were owners

Gee's Bend became an important part of the mid-1960s Freedom Quilting Bee, which was an offshoot of the Civil Rights movement. It was designed to boost family income and foster community development by selling handcrafts to outsiders. When large numbers of residents began taking the only ferry that allowed them east access to the county seat of Camden, where they went to try to register to vote, local authorities reacted by eliminating ferry service in 1962. The lack of ferry service forced the residents of the community to drive more than an hour in order to conduct business in Camden. The people of Gee's Bend would be without a ferry service for forty-four years, until September 2006.

In 1969, columnist Calvin Trillin, wrote a piece in The New Yorker about the opening of the community's new sewing center that was paid for with quilting bee revenues. In 1983 Rothstein's photographs from 1937 was featured in an exhibit sponsored by Alabama Humanities Foundations.

In 2002, there was an exhibition of the Gee's Bend Quilting Bee at the Museum of Fine Arts in Houston, TX. This was organized by the Tinwood Alliance. From here the show went to the Whitney in New York and was hailed as some of the most miraculous work of art America had produced. From then on, the word was out to a much larger audience. Many of the quilters became well known, have traveled extensively, and now have real incomes for the first time. There was even a ten sheet of commemorative stamps in 2006, that featured images of Gee's Bend quilts that were sewn between c.1940 and 2001.

What I found most intriguing was the reason why they quilted. They took all that they had, fabric bits and pieces, and used many of the quilts to insulate their cabins/homes. They used newspaper and any other items that could be placed on the walls to prevent the wind and cold from coming into the cabins. From this tradition, art form, and history the magic of the Gee's Bend Quilters was born.

I went through the library of congress and found these images from Gee's Bend in the late 1930s. The black and white photos come from the Arthur Rothenstein Collection for the Farm Security Administration at the Library of Congress, and any other photos I have the rights to reproduce. (P.S. I can reprint them in this newsletter for this purpose. Smiles) I hope you take the time and learn more about these amazing women and how they kept their community warm.

For more information, www.quiltsofgeesbend.com.


#### Empire Newsletter



LC-USF34-025363-D, Rothstein, Arthur, Apr. 1937. Sewing a quilt. Gee's Bend, Alabama. Jennie Pettway and another girl with quilter Jorena Pettway. *Above*.

LC-USF34-025356-D, Rothstein, Arthur, Feb. 1937. Gee's Bend, Alabama. Descendants of slaves of the Pettway plantation. They are still living very primitively on the plantation. *Below*.








LC-USF34-025385-D, Rothstein, Arthur, Apr. 1937. Pettway family group. Gee's Bend , Alabama. *Above*.

LC-USF34-025391-D, Rothstein, Arthur, Apr. 1937. Gee's Bend, Alabama. Inhabitants. *Below*.



LC-USF34-025359-D, Rothstein, Arthur, Apr. 1937. Girl at Gee's Bend, Alabama. *Left*.

The quilt that is on the bed that they are sitting on is one of the infamous Gee's Bend quilts. I love that they have on their "good clothes" in February and again in April.



Empire Newsletter

#### On the Road....

#### Behind the Scenes Visit to Parsons Meares Costume Shop

Eighteen guild members signed up for our studio visit to Parsons Meares on January 17th at 4:30pm. The studio is located at 519 Eighth Avenue (36th Street), 11th Floor. There is still room for a few more members, so see me at the January meeting if you are interested in joining us. We will have a lecture and guided tour of this design facility where we will have an opportunity to see how costumes are produced from initial design sketch to final fitting. This studio produces costumes for stage, film, dance and opera. The cost for this tour is \$25. We are limited to 20-25 individuals. Please let me know if you want to join us. mindywexlermarks@yahoo.com.

#### March Trip Beginning to Take Shape

The next trip in March will visit the Antonio Ratti Textile Center at Metropolitan Museum of Art. This will be a lecture and tour of the Museum's conservation facilities, focusing on quilts and their restoration and storage. It will be a fascinating look at a behind the scenes facility that contains approximately 3,000 books and journals devoted to the history, science and technical study of textiles. The Museum's textile collection, numbering more than 36,000 objects is remarkably diverse and ranges in date from 3000 BC to the present. Basic descriptive information and images of the collection have been added to an image database that is accessible to the public on four computer workstations located in the center's reading area.



# TIMELESS TREASURES FABRICS 44"/45" Wide ~ 100% Cotton ~ Korea These are just a sample of over 30 fabrics from this fabulous manufacturer – yards & yards!!! ~~~ Crayola: \$14 per yard Mini Plaid Jewel tones: \$14 per yard

For complete information on all fabrics for sale, please contact: Helen Hale @ 917-364-7141 or, wineprony@aol.com

We accept PayPal

- 10% Discount on 5 Yards
- 15% Discount on 10 Yards
- 25% Discount on 15 Yards or More

# Harvey's Sew Right Sewing Machines



There's a reason why we're the "Most Recommended"

Sewing Machine Dealer in New York

The Best Repairs & The Best Selection

The Most Knowledgeable Staff

And integrity and trust built up

over the last 38 years

But talk is cheap....

Just ask your quilting friends about us Over 600 bolts of cotton fabric & growing! 223-20 Union Tpke Bayside, Queens, NY 11364 718-468-5858 www.sewright.com

10% off non-sale items & sewing machine repairs for guild members (excludes fabric)

Empire Newsletter Fage 11

# Things to Remember....

#### Quilters of the Month Needed

We are looking for volunteers to be Ouilter of the Month. What is Ouilter of the Month? It's a short (10 minute) presentation of your work that you present at the monthly guild meeting. Typically we do the presentation after the quest speaker or after Show & Tell. Presenting 10 - 15 pieces works best. They do not have to be finished -- tops are fine. You can show a range of your work or a group of themed pieces. The work can be guilts or quilting/sewing related. We aim to have five Quilter of the Month presentations this year and are looking for volunteers. The are openings in 2012. If interested, please contact Debra Levin at deblevin@verizon.net

#### Classified: FOR SALE

Portable Featherweight Singer with case. Model #221. White. Made 1964. In good working condition with manual and attachments. Just reconditioned. If interested, please call MARIE ANNOUAL 212•749-6931

#### Classified: Fabric Wanted

If you have any of the Timeless Treasures Dotty Fabric packs that were sold at the guild meeting earlier this year and would like to sell or swap them, please contact Diane Paul at <a href="mailto:funnylady93@nyc.rr.com">funnylady93@nyc.rr.com</a> or 718-625-6449.

#### Classified:

Quilt Frame Available (8' X 3' X 31" high) Easy to store and assemble. You will need to pick it up. Contact Barbara Silver at <a href="mailto:barsilver@verizon.net">barsilver@verizon.net</a> (put quilt frame in the subject) or call 212 254-0745.

# Empire's Block of the Month, Classic String Quilt

We had such a good time making string blocks in November, let's do it again! But this time we'll use scraps of: red, pink, orange, yellow. Any or all! Whatever you have in your scrap pile. The huge variety of fabrics will be wonderful. The photo, on the right, is just for a reminder. To see the directions, scroll down to November. The strip widths are random (about 2").





# For Advertising Contact Us at: advertising@empirequilters.net

#### 2011-2012 Calendar

January 14, 2012

Karen Gibbs

February 11, 2012
Members Teaching Members

March 10, 2012 Charity Work Day

**April 14, 2012** Rayna Gillman

**May 12, 2012** *Rami Kim* 

June 9, 2012 Linda Warren

#### January Newsletter Deadlines

Ads: January 24, 2011 Article Submission: January 26, 2011

Empire Quilters encourages members to write articles about quilt related subjects — even to toot their own horn if they've taken part in a show — and to send them to the Editor: <a href="mailto:newsletter@empirequilters.net">newsletter@empirequilters.net</a>

Questions? Contact Us at: Info@empirequilters.net

#### **EXECUTIVE BOARD**

President: Paula Kenney 212-982-8043 - Paola.kenney@gmail.com

First VP: Alice Brody 212-865-0163 - alicebrody@aol.com

**Second VP: Beth Pile** 631-286-5532 - <u>bpile@optonline.net</u>

Treasurer: Anna Krassy 212-242-3253 - quilterme@gmail.com

Secretary: Lisa Kerle 914-439-6926 - <u>lisank94@aol.com</u>



Old Chelsea Station PO Box 1293 New York, NY 10113